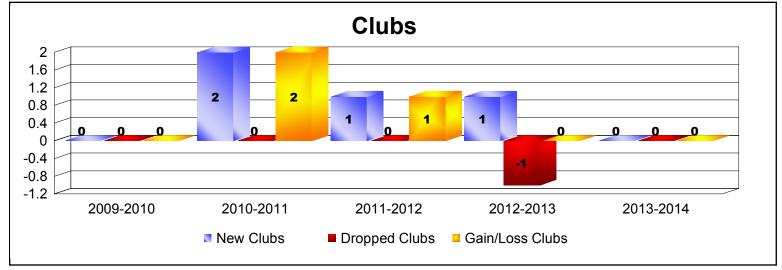
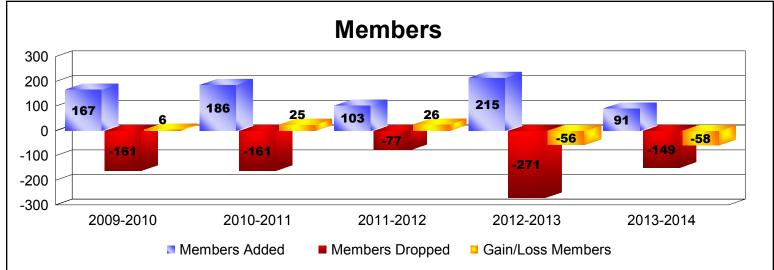
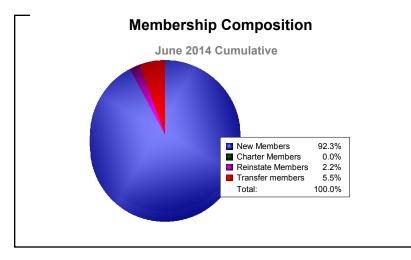
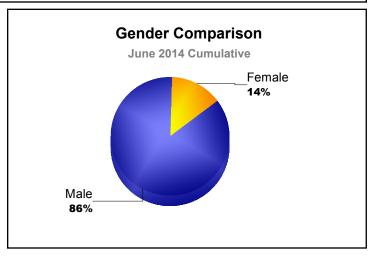
District 110AN As of June 2014 Cumulative

Year	New Clubs	Dropped Clubs	Gain/ Loss Clubs	New Members	Charter Members	Reinstate Members	Transfer Members	Total Member Added	Total Members Dropped	Gain/ Loss Members
2009-2010	0	0	0	155	2	3	7	167	-161	6
2010-2011	2	0	2	138	42	3	3	186	-161	25
2011-2012	1	0	1	79	20	1	3	103	-77	26
2012-2013	1	-1	0	179	20	3	13	215	-271	-56
2013-2014	0	0	0	84	0	2	5	91	-149	-58
Average	1	0	1	127	17	2	6	152	-164	-11









MBR0065 Page 1 of 1 9/2/2014 12:29:44PM